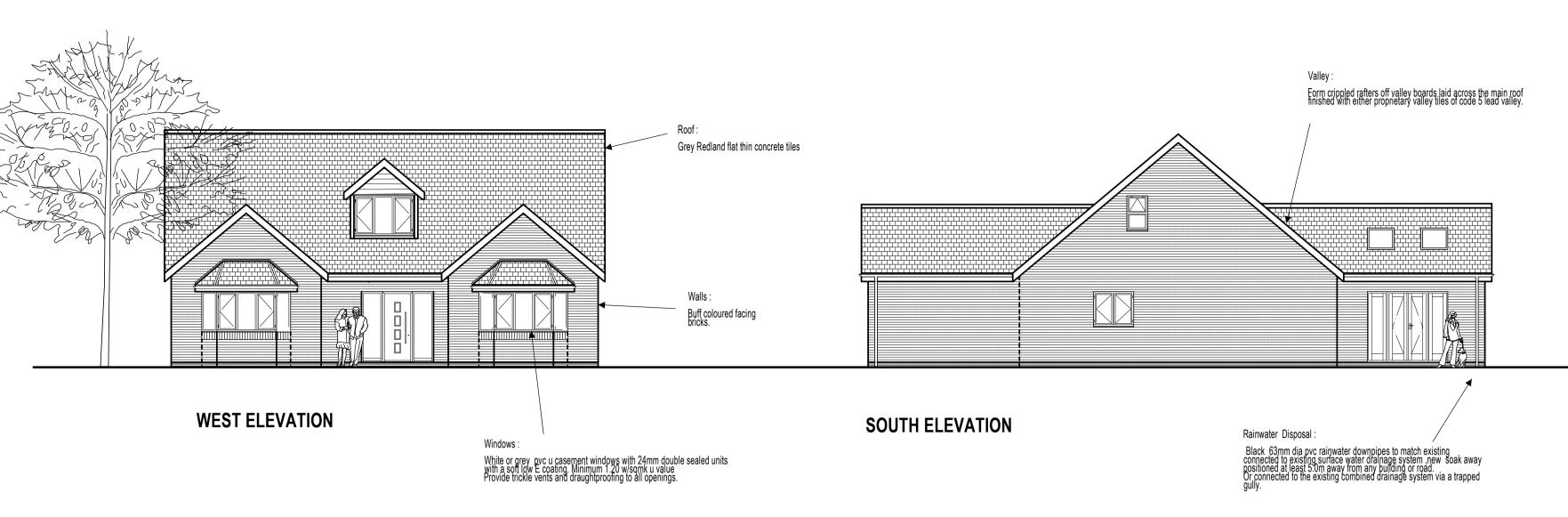
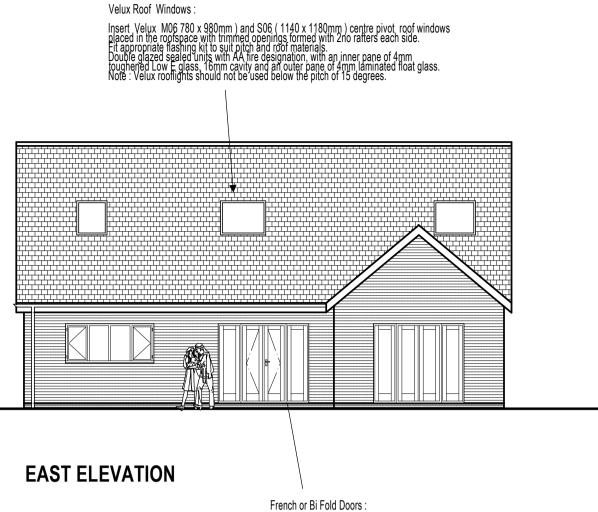
PROPOSED SINGLE STOREY FRONT, REAR AND ROOF EXTENSIONS

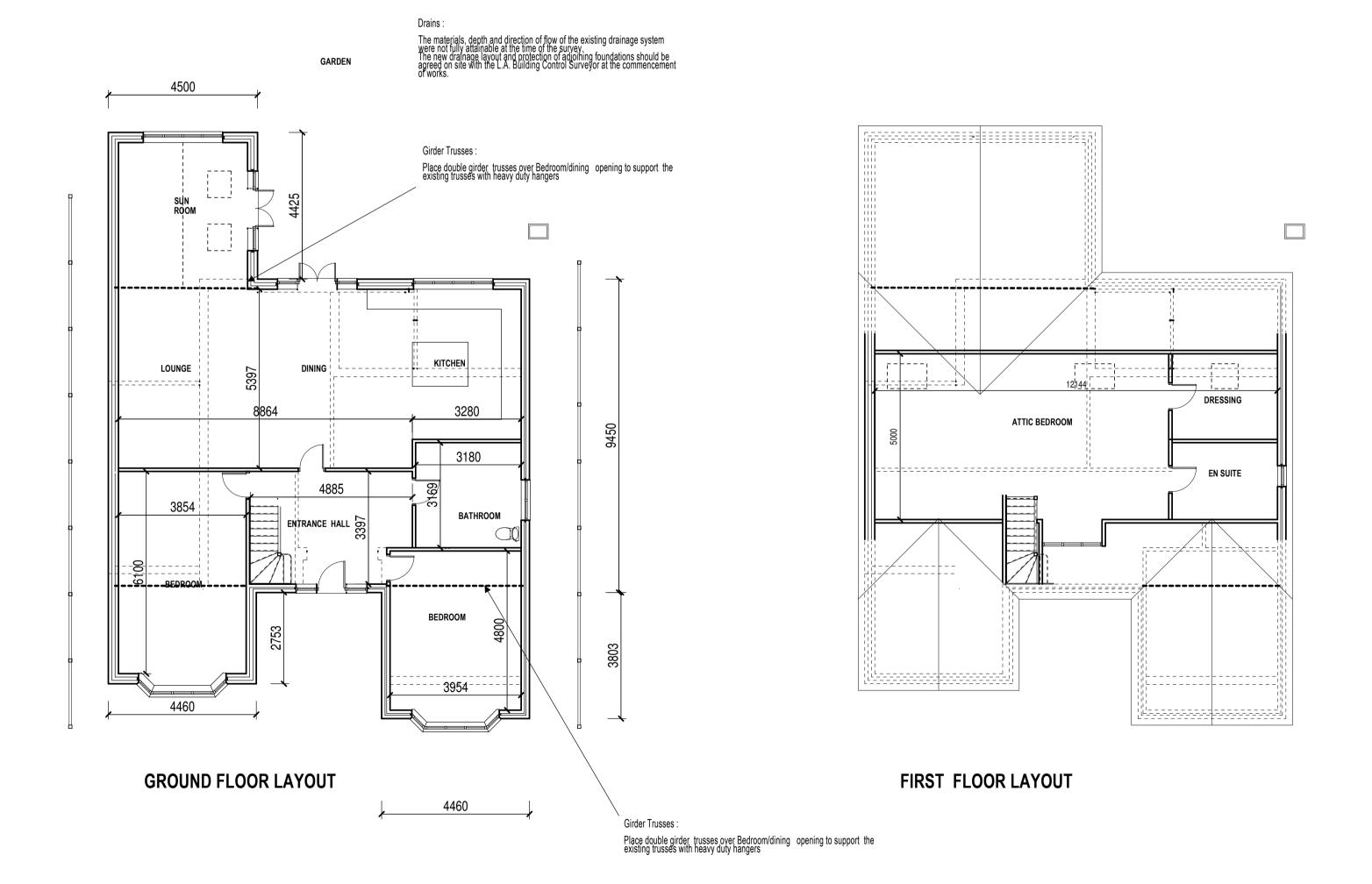
42 GUNTON CHURCH LANE, LOWESTOFT

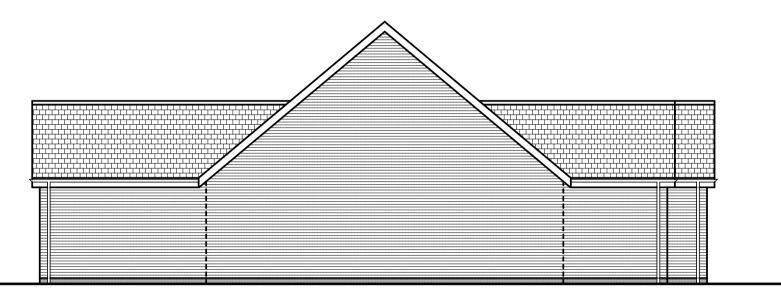




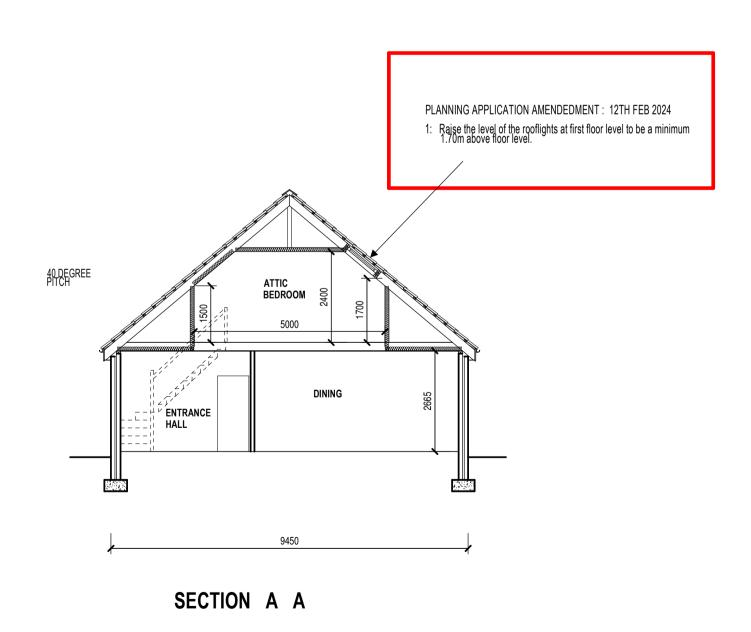
AMENDED PLANNING APPLICATION







NORTH ELEVATION



PROPOSED FLOOR LAYOUT AND ELEVATIONS

General Notes:

This drawing and any other design shown upon it is the copyright of the designer, and may not be altered, photographed, reproduced or copied without their prior written

No alterations to the drawings or specifications shown may be undertaken othan than that by the designer. This drawing has been prepared for Planning and Building Regulations purposes only

and thus shall not be regarded as fully working drawings. All dimensions, levels, foundations, ground conditions, drains, heights, DPC and DPM together with complete drawing shall be checked and agreed prior to the manufacturer

of any component. Existing construction shown on this drawing is indicative only and the contractor must ascertain for himself its true size and setting out.

All dimensions are in millimetres unless specified otherwise.

Do not scale from this drawing, use figured dimensions only. It is expected that competent trade operatives will carry out all the works following good building practices. All work, workmanship and materials are to comply with the current and applicable British Standards, Euro Codes and Building Regulations. Materials are to be prepared/applied or fixed so as to fulfil the function for which they are intended following manufacturers recommendations, Check Planning conditions that may be

relevant to the application. This drawing shall be read in conjunction with the specifications, engineers design, details that may be supplied to assist. Any changes to the design or specifications shall need to be agreed with the Local Authority Planning Section and Building Control Section. Changes could compromise the design requirements.

Works not included on the Drawing:

The following items are not incuded on these drawings and shall be agreed in detail between the client and contractor: - Internal Joinery (includig partitions) External and Internal Decorations, Kitchen Fittings, Sanitary Ware, Central Heating Systems, Electrical Layouts Hot and Cold Water Supplies and Floor Finishes.

Party Wall :

The Party Wall Act 1996: The Act provides a "Building Owner" who wishes to carry out works to or within close proximity of an existing party wall, boundary wall, or excavtion near neighbouring buildings with rights to do so, provided that he/she (or a professional adviser) gives notice to the Adjoining Owner in writing about what works are planned to be done, at least two months before the planned starting date of the works. It covers : a) Varous works that are going to be carried out directly to an existing party

b) New buildings at or astride the party wall. c) Excavations within 3.0m to 6.0m of the neighbouring building (or buildings depending upon the depth of the excavation or foundation.

Galzing in areas where breakages could cause injury to people in or about the building to be either laminated or toughened glass or to shielded from breakage. Provide safety glazing in "Critical locations" of doors, sie panels and deep windows. Any glazing used within 800mm of the floor level in windows, or at a minimum 1500mm above floor level in doors and side panels extending at least 300mm on each side of the door should be laminated or toughened glazing to satify the test.

Electrical Installations:

All electrical work required to meet the requirements of Part P, (Electrical Safety) must be designed , installed, insepcted and tested by a person competent to do so. Prior to completion an appropriate BS 7671 Electical Installation Certificate may be required to be issued by a person competent to do so, to confirm that Part P has been complied with

Efficient Internal and External Lighting:

Internal Lighting : Install low energy light fittings that only takes lamps having a luminous efficacy greater 45 lumens per circuit - watt) and a total output greater than 400 lamp lumens. (light fittings with supplied power less than 5 circuit watts are excluded) Provide low energy light fittings that number not less than three per four light fittings in the main dwelling spaces (excluding infrequently accessed storage spaces and

External Lighting: (excludes common and communal areas in flats) Provide lamps with an efficacy greater than 45 lumens per circuit watt, fitted with an automatic daylight sensor with a switch control or, Provide a lamp with a capacity not exceeding 100 watts per light fitting, fitted with automatic daylight and motion sensors.

Where fixed building services (Heating, Hot Water Services, Mechanical Ventilation, Air Conditioning Systems, Fixed Internal and External Lighting, Renewable Energy Systems) are to be provided and extended - they must comply with the Domestic Building Services Compliance Guide:

This drawing is the copyright of Barry Cutts and can only be reproduced with written

CLIENT

MR R. SPURGEON

COPYRIGHT

JOB TITLE

PROPOSED SINGLE STOREY FRONT, REAR AND ROOF EXTENSIONS

42 GUNTON CHURCH LANE, LOWESTOFT

DRAWING TITLE

PROPOSED FLOOR LAYOUTS AND ELEVATIONS

AMENDED PLANNING APPLICATION

SCALE 1:100

DRAWN BY FEBRUARY 2024

Chartered Surveyor Architectural Consultant

1 Belmont Gardens Barry Cutts MRICS, AB.Eng Lowestoft Suffolk



NR32 4EJ Tel/Fax: 01502 732552 Email barrycutts@btconnect.com

301023 2A